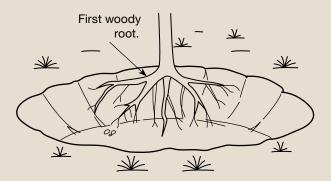


How to Plant a Bareroot Tree

1 Keep roots moist at all times. Dry roots die.

2 Dig a hole twice as wide as and slightly deeper than root length.

Place roots in hole so top of first woody root is within 1" of soil surface.

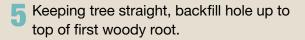


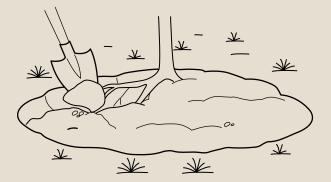
Distribute roots evenly, making sure roots are straight and not doubled over or "J" rooted.



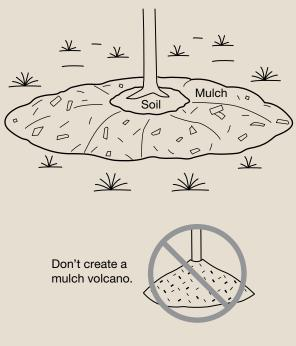
Don't create a "J" root.

Celebrate Arbor Month-plant trees.





- Heel in soil with foot over entire backfill area to remove air pockets in the soil.
- 7 Water entire backfill area.
- Layer 2"–4" of mulch over backfilled area, keeping mulch away from trunk.



©2014, MN DNR, State of Minnesota An equal opportunity employer.